

### Market Movement from 27th Jan 2025 to 01st Feb 2025.

- NY futures remain under pressure as funds roll over to May contracts and focus on the fixation of purchased call options.
- NY March futures lost the psychological support of 66 cents, closing below it at a contract low. The contract ended the week with a loss of 173 cents week-over-week.
- U. S. Export Sales have improved, but shipments are still lagging behind.
- In the latest U. S. Export Sales Report for the week ending 23-Jan-2025, U.S. cotton export sales remained strong, with total net sales reaching 2,87,300 bales for the 2024-2025 marketing year. Net upland sales were reported at 2,80,000 bales, while upland shipments totaled 1,53,500 bales. Pima cotton also saw steady activity, with net sales of 7,300 bales and shipments of 7,900 bales. Looking ahead to the 2025-2026 marketing year, net upland sales were recorded at 38,600 bales, while there were no new Pima sales. The overall outlook indicates continued demand for U.S. cotton in global markets.
- The Gujcot Spot Rate started at 53,350 on Monday and showed a downward trend through the week, reaching 53,250 on Tuesday,



53,050 on Wednesday, and 52,850 on Thursday. However, the rate saw a slight recovery on Friday, rising to 52,900, and on Saturday, it was 52,750. The market remained volatile, reflecting fluctuations in demand and supply dynamics.

- In India, daily arrivals remain steady at approximately 175,000 bales, with Maharashtra making the highest contribution.
- The Indian physical market is also under pressure due to the decline in New York futures and the large volume of arrivals. The Cotton Corporation of India (CCI) is purchasing at the Minimum Support Price (MSP) daily, covering half of the total arrivals.
- During this week, the Indian basis remained between 11.52 and 12.03.
- This week, the USD-INR exchange rate showed a steady upward trend, starting at 86.34 on Monday and rising to 86.52 on Tuesday. The rate further increased to 86.54 on Wednesday and reached a peak of 86.63 on Thursday before slightly declining to 86.61 on Friday. Overall, the exchange rate exhibited a gradual appreciation of the USD against the INR throughout the week.

## Hope for best



### WEEKLY REPORT 01-Feb-2025

#### Global

### **US Weekly Export Sales**

- Net sales of UPLAND totaling 2,80,000 RB for 2024-2025 were down 20 percent from the previous week, but up 20 percent from the prior 4-week average. Increases were primarily for Vietnam (86,000 RB), Turkey (76,300 RB), Pakistan (49,800 RB), Bangladesh (22,900 RB), and Costa Rica (13,200 RB).
- Net UPLAND sales of 38,600 RB for 2025-2026 were reported for Malaysia (26,400 RB), Costa Rica (11,000 RB), and Japan (1,200 RB).
- UPLAND Exports of 1,53,500 RB were down 31 percent from the previous week and 19 percent from the prior 4-week average. The destinations were primarily to Pakistan (38,700 RB), Vietnam (30,500 RB), China (23,400 RB), Mexico (10,200 RB), and Turkey (9,400 RB).

<b>US Export Sales</b>	23-Jan-2025		
Marketing Year 2024-25			
Upland Gross Sales	2,83,900		
Cancellation	3,900		
Net Upland Sales	2,80,000		
PIMA Gross Sales	7,600		
Cancellation	300		
Net PIMA Sales	7,300		
Total Gross Sales	2,91,500		
Total Cancellation	4,200		
Total Net Sales	2,87,300		
Shipme	ents		
UPLAND	1,53,500		
PIMA	7,900		
Total Shipment	1,61,400		
Marketing Ye	ar 2025-26		
Net Upland Sales	38,600		
Net PIMA Sales	0		
Total Net Sales	38,600		
All Figures in US	Running Bale		

- Net sales of PIMA totaling 7,200 RB for 2024-2025 were up 18 percent from the previous week and 69 percent from the prior 4-week average. Increases primarily for Peru (2,300 RB), Hong Kong (2,200 RB), India (1,200 RB), Egypt (900 RB), and Turkey (400 RB), were offset by reductions for Italy (300 RB).
- PIMA Exports of 7,900 RB were up noticeably from the previous week and up 20 percent from the prior 4-week average. The destinations were primarily to Peru (3,200 RB), India (2,300 RB), China (1,100 RB), Turkey (500 RB), and Pakistan (400 RB).



Gujarat Spot Rate Weekly Changes							
Variety	Staple Length	Mic.	lic. 25-01-2025	01-02-2025	Change	Change (in Per.)	
					W/W	W/W	
Shankar 6	29mm	3.8	53,450	52,750	-700	-1.33%	
V-797	97 13% Trash		40,900	39,750	-1,150	-2.89%	
MCX Spot Rate		53,580	53,040	-540	-1.02%		
USD-INR Exch	ange		86.20	86.61	0.41	0.47%	

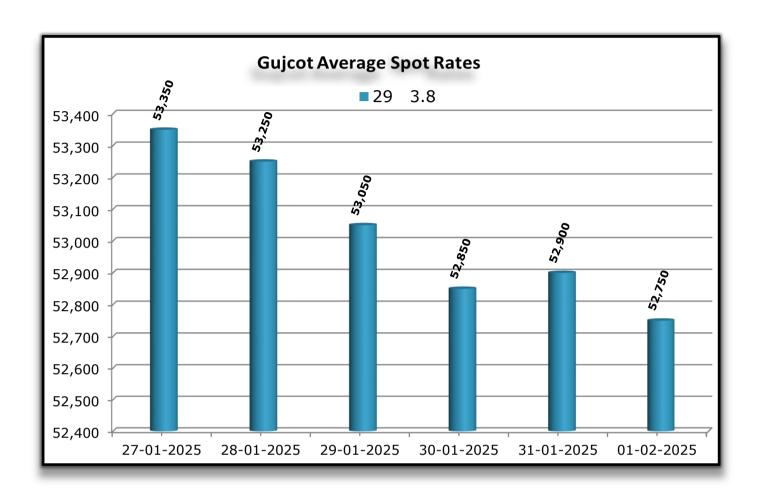
Average Rate of Last week						
	Staple Length	Mic.	Price Range		Average Of C Davis	
Variety			Low	High	Average Of 6 Days	
Shankar 6	29	3.8	52,750	53,350	53,025	
Shankar 6	28.5	3.7	No Quote	No Quote	No Quote	
Shankar 6	28	3.6	No Quote	No Quote	No Quote	
Shankar 6	27	3.2	No Quote	No Quote	No Quote	
Shankar 6	26	3.0	No Quote	No Quote	No Quote	
V-797	V-797 13% Trash		39,750	40,650	40,283	
M	MCX Spot Rate			53,500	53,200	
USD	USD Exchange Rate			86.63	86.54	

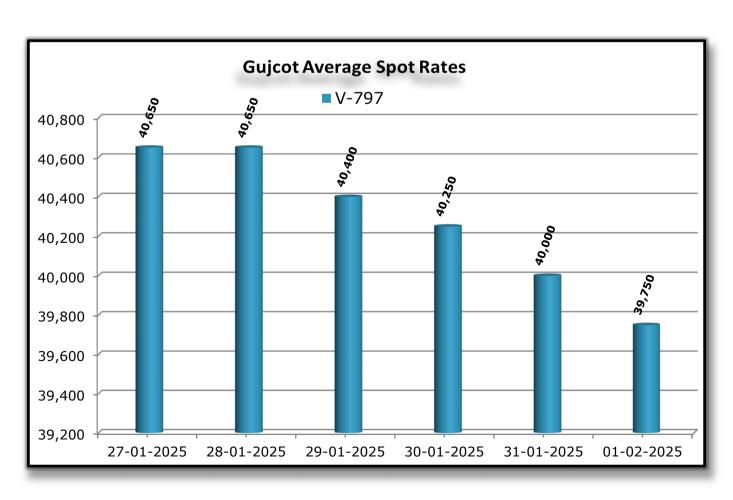
Rate Of Last Week					
Date	29 3.8	V-797	MCX Spot Rate	USD-INR Exchange	
27-01-2025	53,350	40,650	53,380	86.34	
28-01-2025	53,250	40,650	53,500	86.52	
29-01-2025	53,050	40,400	53,160	86.54	
30-01-2025	52,850	40,250	53,080	86.63	
31-01-2025	52,900	40,000	53,040	86.61	
01-02-2025	52,750	39,750	53,040	86.61	



WEEKLY REPORT

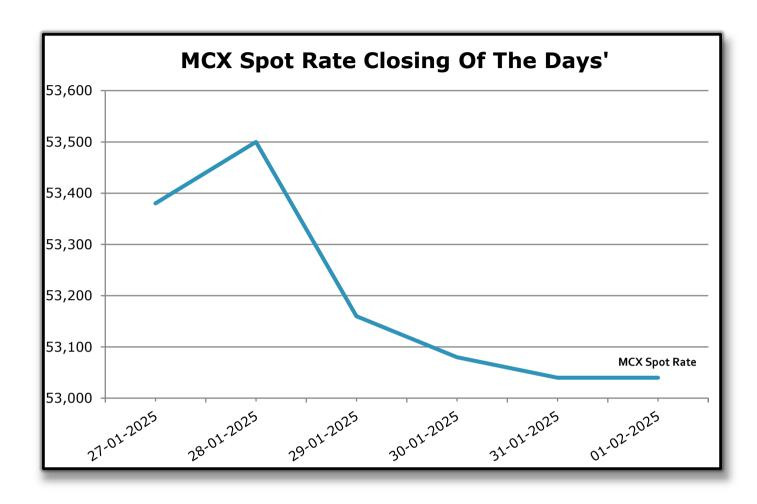
01-Feb-2025

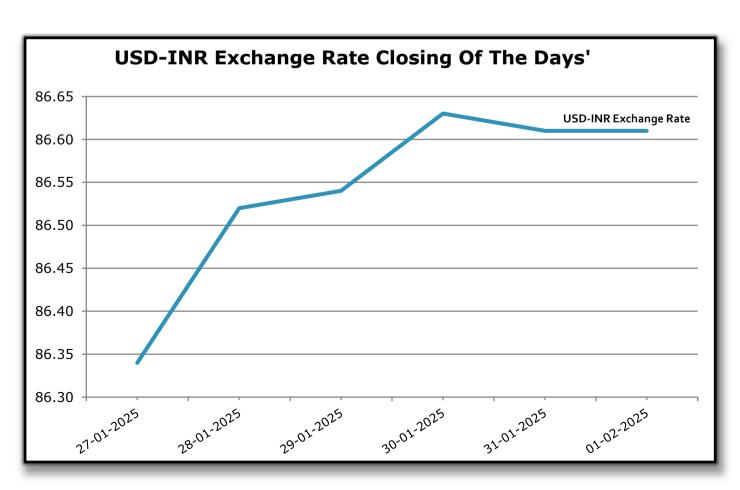






WEEKLY REPORT 01-Feb-2025

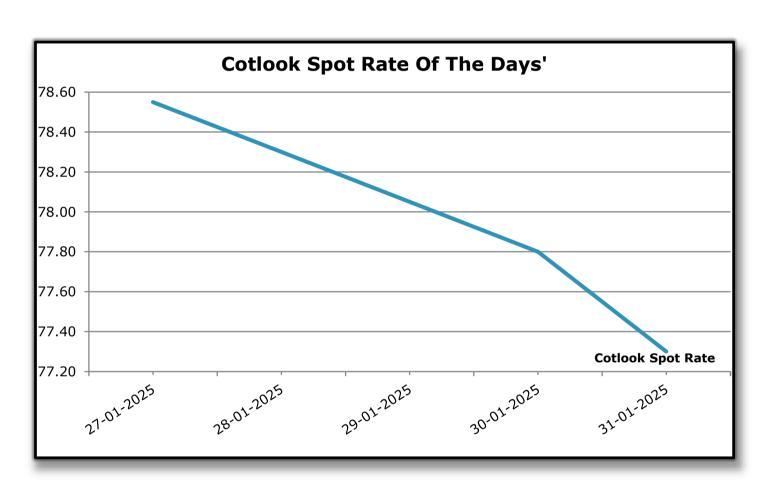


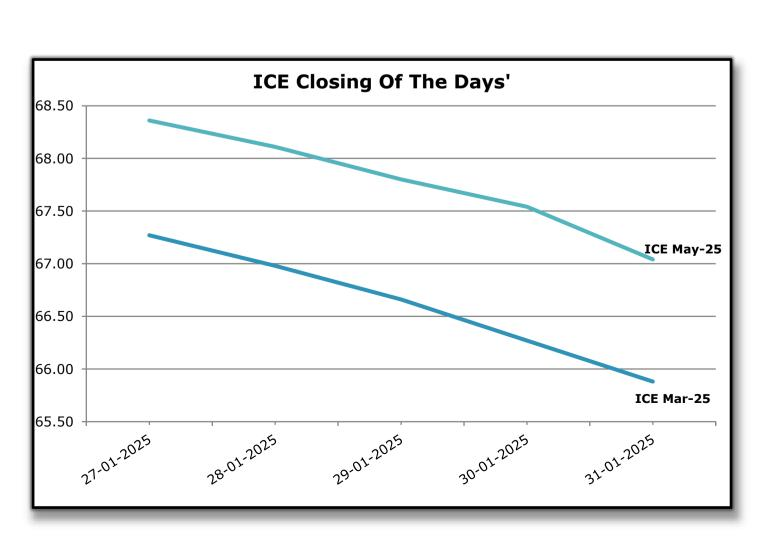




WEEKLY REPORT 01-Feb-2025

Foreign Indices				
Data	Cotlook	10	CE	
Date	Spot Rate	Mar-25	May-25	
27-01-2025	78.55	67.27	68.36	
28-01-2025	78.30	66.98	68.11	
29-01-2025	78.05	66.66	67.80	
30-01-2025	77.80	66.27	67.54	
31-01-2025	77.30	65.88	67.04	

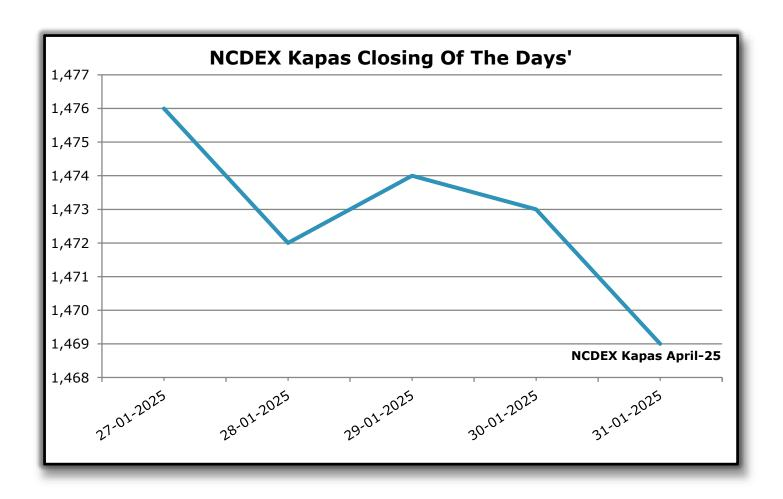






WEEKLY REPORT 01-Feb-2025

Indian Indices				
Data	NCDEX Kapas			
Date	April-25			
27-01-2025	1,476.00			
28-01-2025	1,472.00			
29-01-2025	1,474.00			
30-01-2025	1,473.00			
31-01-2025	1,469.00			

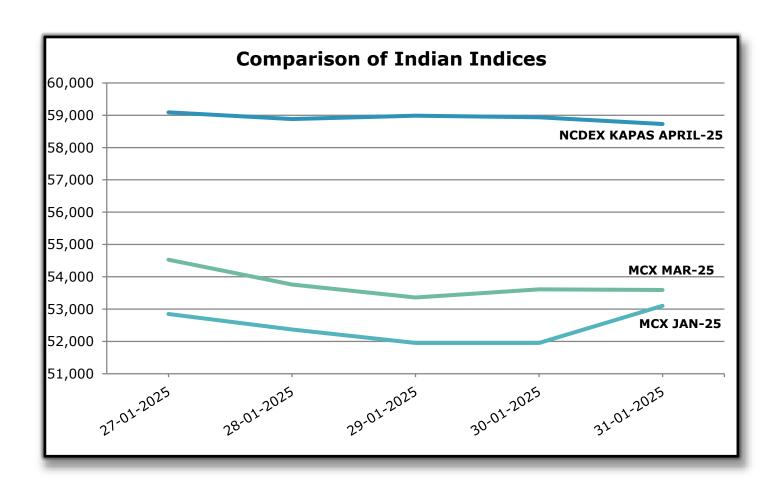




WEEKLY REPORT 01-Feb-2025

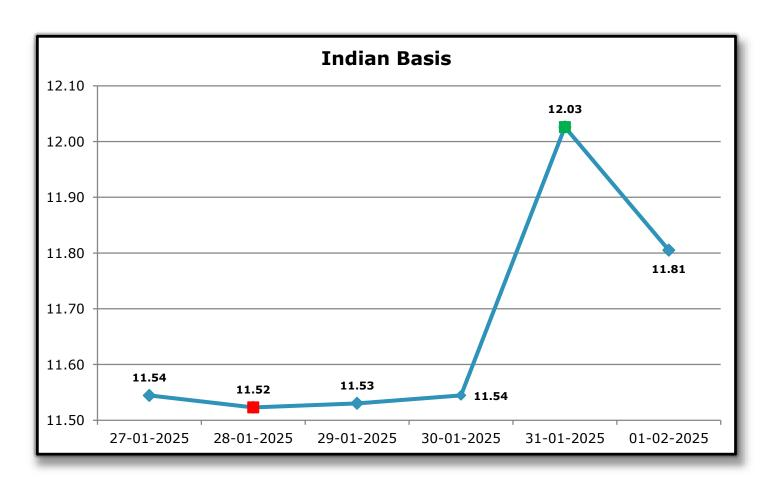
Indian Indices in Candy Rate					
Doto	NCDEX Kapas	M	СХ		
Date	April-25	Jan-25	Mar-25		
27-01-2025	59,092	52,850	54,530		
28-01-2025	58,883	52,370	53,760		
29-01-2025	58,988	51,950	53,360		
30-01-2025	58,935	51,950	53,610		
31-01-2025	58,726	53,100	53,590		
			•		

Remark :- For NCDEX Kapas we have taken seed rate 600/20 Kg to convert in Candy.





Indian Basis						
DATE	29 MM	USD-INR	CENTS/LB	ICE MAR	BASIS	
27-01-2025	53,350	86.34	78.81	67.27	11.54	
28-01-2025	53,250	86.52	78.50	66.98	11.52	
29-01-2025	53,050	86.54	78.19	66.66	11.53	
30-01-2025	52,850	86.63	77.81	66.27	11.54	
31-01-2025	52,900	86.61	77.91	65.88	12.03	
01-02-2025	52,750	86.61	77.69	65.88	11.81	





### WEEKLY REPORT

01-Feb-2025

#### **IN THE WEEK AHEAD**

- With January behind us, February begins with a slightly slower week on the data front.
  Unemployment data will be released on Friday, and attention will also remain on any statements from President Trump regarding tariffs and what the impact will be.
- China's Lunar New Year holiday ends on February 3, so news from the country is expected to pick up next week. The largest indexes will continue rolling their positions forward, and March options expire on February 7.

One stop solution for all cotton related reports and information.


Visit <a href="https://www.gujcot.com">https://www.gujcot.com</a>. It's updated every day in real time.

#### You can view

- Gujarat Daily Spot Rate at 5:30 pm and Historical Data
- Gujarat Latest Pressing Report and Historical Data
- Cotton Advisory Board Balance sheet and Area, Production, Yield reports from cotton season 1991-1992 to till date estimate available from Menu->Reports
- All Historical Gujcot Weekly Reports Menu->Reports
- All India Cotton Sowing data
- Gujarat Cotton Sowing District wise Report
- US Export Sales Report
- US Crop Progress Report
- International Cotton Indices and Spot Rates.
- USDA WASDE Report
- ICE Cotton On Call Report
- And All other National & International reports and upcoming events

#### **Report Sponsors:**

Click on Sponsor's Logo to visit Sponsor's Website







## **ANSH EXPORTS AXITA COTTON**

### Report prepared by

Kalpesh Patel

Manager

**Gujcot Trade Association**